# **Lexis Advance<sup>®</sup> India** User Guide

Log in: www.advance.lexis.com/in

For more enquiry on Lexis Advance, please contact our Customer Support at 1800xxxxx or email at help.in@lexisnexis.com


For training request or technical support, please email to Customer Engagement at training.in@lexisnexis.com



## Contents

Start Your Search: Red Search Box (Home)	.3
Filter: Refine Your Search and Save Browsing Time	.4
Browse Publications: Find Specific Publications to Search and Browse	5
Browse Topics: Find and Search By Legal Topic	.6
Search Results: Find Most Relevant Documents Fast	7
Snapshot View: View the Most Relevant Results on One Screen	8
Folders: Save Documents, Select Text, Searches, etc	.9
Cases: Get more than Full Text1	0
Deliver: Print, Download and Email1	1
Get Updates Automatically: Create an Alert1	2
History: Use the Map to Expand your Research1	5





## Start Your Search: Red Search Box (Home Page)

When you login to Lexis Advance India, the home page will display the following:

terms, publications, or a ci	itation					Potentices Search	G earch Tips	
						Search: Everyth	hing > Q	
	Quick F	ind			🗸 🥥 Publica	tions <b>(</b>		₽ E
Documents		Lasistation	Analysis and Alexandra	Defend Trees	Acvances in Humz	an - Computer Interact	tion	
Sarches Documents Universal Bare Acts United States Statutes statutes US Supreme court from 1760 "US Supreme court from 1790"		Legislation	Anarytical Materials	Defined rema	Universal Bare Act	is .		
		Case Citation				1st Circuit - US Bankruptcy Cases		
					Midras Law Journal - Criminal (Case Law)			
		Case Name				Madras Law Journal - Civil (Case Law)		
						Labour Law Journal (Case Law)		
		Advanced Search Count			Avar Singh: Introduction to Labour and Industrial Law Kusum & Poonam Pradhan Saxena - Family Law Halshun's Laws of India (Civil Procedure) 2nd Edn			
Research Map								
		Search			and a state of the	Halsbury's Laws of India (Civil Procedure) 2nd Edn		
✓ Q Alerts					Long to the second s			
You have not created any alerts. See Help to find out how to create an alert.					and the second se			ublic Law
					MP Jain & S N Jain : Principles of Administrative Law			
	Er nel							
12 12						Ratanial & Dhirajial : The Law of Torts (26th Edition)		
Support Access Levis Advance® India Research Help Verwinele topics or search the help   Browse Tutorials All Tutorials					~ 1	Nore	View all IN public	cations
		ations			🗸 ★ Favou	rites		н
		You have no notifications.			C Universal Bare	Acta		
	create an alert. Help	Documents Case Case Case Case Case Case Case Cas	Documents     Cases     Legislation       Cases     Legislation       Cases     Cases       Cases     Cases       Cases     Cases       Advanced Search: Cases       Advanced Search: Cases       any alerts:       create an alert:       Polders       real       View all folders       Help       VIEW Notifications	Documents     Legistation     Analytical Materials       Case Clasion     Case Clasion       Case Name     Case Name       Advanced Search: Cases       any alters. create an altert.       Image: Class of the search in	Documents     Cases     Legistation     Analytical Materials     Defined Terms       Case Clasicit     Case Clasicit     Case Clasicit     Case Clasicit     Case Clasicit       Case Name     Advanced Search: Cases     Search     Search       any alters. create an altert.     Image: Case Clasicit     Search       Image: Case Name     Image: Case Clasicit     Search       Advanced Search: Cases     Search     Search       Image: Case Name     Image: Case Clasicit     Search       Image: Case Name     Image: Case Name     Image: Case Name       Image: Case Name     Image: Case Name     Image: Case Name       Image: Case Name     Image: Case Name     Image: Case Name       Image: Case Name     Image: Case Name     Image: Case Name       Image: Case Name     Image: Case Name     Image: Case Name       Image: Case Name     Image: Case Name     Image: Case Name       Image: Case Name     Image: Case Name     Image: Case Name       Image: Case Name     Image: Case Name     Image: Case Name       Image: Case Name     Image: Case Name     Image: Case Name       Image: Case Name     Image: Case Name     Image: Case Name       Image: Case Name     Image: Case Name     Image: Case Name       Image: Case Name     Image: Case Name     Image:	Documents     Cases     Legislation     Analytical Materials     Defined Terms     Advances in Huma       Case Clastion     Case Clastion     Midras Law Journ     Midras Law Journ       Case Name     Case Station     Midras Law Journ       Advanced Search: Cases     Gearch     Midras Law Journ       Advanced Search: Cases     Midras Law Journ     Midras Law Journ       any alents. create an allert.     Colders     Midras Law Journ       Wiew all folders     Mila     Mila Sh Jain       View all folders     Mila     Mila Sh Jain       View all folders     Mila     View all folders	Documents     Cases     Legistation     Analytical Materials     Defined Terms       Avances in Human - Computer Interact     Universal Bare Acts     Universal Bare Acts       Case Clasicion     Case Clasicion     Universal Bare Acts       Case Name     Case Name     Case Signet Clase Law Journal - Criminal (Case Law Micros Labour and Kasum a Pontam Producer Interact Universal Bare Acts       Advanced Search Cases     Search       Advanced Search Cases     Search       Materia and Advanced Search Cases     Search       Materia and Advanced Search Cases     Micros Case Introduction to Labour and Kasum a Pontam Producer Site Disals & Doble: Law Of Elections and Mission Constituence al Law Of Elections       any aliens.     Create an alient.       Poil     Folders       Image: Politic case and Bart     More       Politic case and Bart     More	Documents       Case       Legislation       Analytical Materials       Defined Terms         Case Clasion       Case Clasion       Universal Bare Acts       Universal Bare Acts         Case Clasion       Case Name       Case Clasion       Universal Bare Acts         Advanced Search: Cases       Case Clasion       Midras Law Journal - Crimital (Case Law)         Advanced Search: Cases       Search       Midras Law Journal - Crimital (Case Law)         Advanced Search: Cases       Search       Advanced Version (Case Case)         any alers:       Create an allert.       Folders         Image: Policy of the Composition of the Case Case of Civil Procedure, 15th Edition       Universal Participae Case Case of Civil Procedure, 15th Edition         Image: Policy of the Case of Civil Procedure, 15th Edition       Universal Folders       Mile Jain. Indian Constituonal Law, 7th Edition         Image: Policy of the Case of Civil Procedure, 15th Edition       Mile Jain & Sh Jain : Principles of Administrative Law         Image: Policy of the Case of Civil Procedure, 2nd Edition       Mile Jain & Sh Jain : Principles of Administrative Law         Image: Policy of the Case of Civil Procedure, 2nd Edition       Mile The Case of Civil Procedure, 2nd Edition         Image: Policy of the Case of Civil Procedure, 2nd Edition       Mile The Case Clase Of Civil Procedure, 2nd Edition         Image: Policy of the Case of Civil Procedure, 2nd Editin<

- (A) Return to this home page. Click the Lexis Advance India Research logo on any screen.
- (B) Browse publications, legal topics. Browse the available list or search for specific publications or topics.
- (C) Set, change or edit client IDs allowing you to create multiple matters IDs for respective research use case.
- (D) Return to recent searches or documents retrieved. Also connect via the History pod below the red search box.

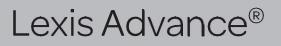
(E) Link to Settings, Feedback, Help, User Guides, Sign-in Profile, Sign Out from the More drop-down menu. Also find access to Folders, Alerts and Notifications, or alternatively use the landing page pods shown on this page below the red search box.

(F) Enter your search terms.

Either:

- natural language (free text) and click Search. No source selection necessary.
- terms and connectors search, eg, *Medical negligence w/s India*, and click Search.
- citation, eg, LNIND 1967 SC 49, and click Search to retrieve the full-text document as well as search results for that citation.
- partial or full publication title, eg, *Halsbury's Laws of India*, to find a publication title to add to your search. Or retrieve the publication's documents.
- case name, eg *kesavananda bharati*, and click Search to retrieve the full text case as well as search results for other references to that case.
- legislation title, eg *Companies Act 2013* and click Search to retrieve results for the Act at the top of the results list, as well as search results for annotated versions and other references. If you enter the legislation title plus section number, this will also be boosted to the topof the results list.
- As you type, the red search box offers suggested legal phrases, documents or publications.
- (G) Search Tips get help with terms and connectors.
- (H) Refine your search upfront and filter by content type, jurisdiction or legal topic. Click Favourites to re-use recent publications, filters or topics. You can also filter your search results from the results page.





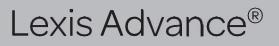
## Filter: Refine Your Search and Save Browsing Time

Lexis Advance® Browse Client:-None- Y History Y Help More Lexis Advance<sup>®</sup> India G Search Tips IN ~ Enter terms, publications, or a citation A 1 the X B Narrow By: C Jurisdiction Non Jurisdictional Al None India All None 💷 India Lakshadweep Include non-jurisdictional content Content Type Andaman & Nicobar Islands 🗐 Madhva Pradesh Maharashtra Andhra Pradesh F Legal Topics E Arunachal Pradesh Manipur Assam Meghalaya P Recent & Bihar E Mizoram E Chandigarh Nagaland Chhattisgarh D Orissa Dadra & Nagar Haveli E Punjab 🗉 Daman & Diu D Pondicherry 🗉 Delhi 🗉 Rajasthan Goa E Sikkim 🔲 Gujarat 🗉 Tamil Nadu Haryana
 Himachal Pradesh Telangana Tripura 🗐 Jammu & Kashmir Uttar Pradesh Jharkhand Uttarakhand 🔲 Karnataka West Bengal 🗉 Kerala Search Ð

You can filter your search results to limit the number of documents that appear. You can also save time by filtering before you search by choosing jurisdictions, content types and or legal topics. Add favorite publications, combinations of publications recently used filter combinations or frequently used legal topics to you research. Finally, you can get assistance developing terms and connectors through search tips.

- (A) Click the Search Everything pull- down menu to add filters. As you add, the Search Everything box will display the filters you've selected.
- (B) As you add filters across screens, the Narrow By box displays your filter choices. Click the X to delete a choiceor Clear to remove all choices.
- (C) Finished selecting filters? You can save the combination as a favourite and re-use. Click the star to add it to your Favourites list.
- (D) Navigate filter choices. Just select a Filter link.
- (E) Content Type options include all content types available, eg, select t.oAlso choose which content category to display first.
- (F) Legal Topics options include 17 top level legal topics.
- (G) Recent & Favourites options include up to 50 recent and favourite publications / combinations of publications, recent and favourite filter combinations, and recent and favourite legal topics selected from Browse Topics.
- (H) Advanced Search helps you select search commands, wild cards, and terms and connectors. Also link to citation formats for retrieving the judgment and *Case citator* document for a case citation.
- (I) Click Search to close the Filter box when you've finished selecting filters.





## Browse Publications: Find Specific Publications to Search and Browse

You don't need to select publications before you search Lexis Advance. However, if you want to search specific publications, you can find them in two ways.

- If you know the publication name or partial name, enter it in the red search box.
  - Select a publication title to add it to your search.
  - Select a source's Table of Contents (TOC)link to browse the TOC all the way through to

Lexis Advance<sup>®</sup> India

	mulla	
Add Publication as	Mulla Hindu Law	Table of Conter
Filter	Mulla: Hindu Law (21st Edition)	Table of Conter
	Mulla Hindu Law, 23rd ed	Table of Conter
	Mulla: Indian Contract Act	Table of Conten
	Mulla: Indian Contract Act (13th Edition)	Table of Conten
	Mulla: Principles of Mahomedan Law	Table of Conten
	Mulla: Principles of Mahomedan Law, Updated 20th Edition	Table of Conten
Legal Phrases &	mulla/mollah.	
Documents	abdul wohab mulla versus state of west bengal and others	
	abdu nazir mullakkal versus assistant engineer, public works department and others	
	a.f. mulla versus the secretary (services-a) public works $\delta$ others	
	aneesh mon versus canara bank, mullakkal branch, alappuzha and another	
	a p wakf board hyderabad versus s syed ali mulla	
	askari begum versus abdul kareem, mohammed ishaq mulla, khasim ali, syed shabbir shah	

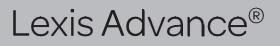
document level; search the full TOC or select specific parts of the TOC to search and/or deliver.

2. You can also search or browse the publication listing in the following ways:

Lexis Advance® 🚯 Brows India Research	e∨ <mark>≣</mark> ~	Enter terms, publications, or a citation	Search: Everything > Q	Client -None- Y History Y Help More Y
Publications   Actions~	A			
∽ Find A Publication		All A B C	DEFGHIJKLMNOPQRSTUVWXY	(Z  #
Enter a search term	<b>B</b> a	Ð		Add All These as Search Filters
Narrow By		Abhishek: Service Tax		~ 1
India	×	Table of Contents - Abhishek: Service Tax		
In Subscription	X	Alka Chawla: Law of Copyright		~ 1
✓ Content Type	-shinin	Table of Contents - Alka Chavia: Law of Copyright		E
IN Analytical Materials	257	Allahabad High Court		~ 1
IN Cases IN Legislation	C 74 20	Table of Contents - Allahabad High Court		
Select multiple		Allahabad High Court - Lucknow Bench		~ i
		Table of Contents - Allahabad High Court - Lucknow Bench		

- (A) Click Browse then select Publication. Browse by jurisdiction or content type. Or click All Publications to search and browse alphabetically by title.
- (B) Enter a title or partial title. Suggestions are provided as you type. Click the grey magnifying glass to search.
- (C) Filter publications by content types, jurisdictions and subscription. Find what you need quickly by selecting filters
- (D) Browse publications alphabetically. Use this bar first to select a letter. Then add content type, jurisdiction and subscription filters. Click a publication link to browse the table of contents or to add the publication as a pre-search filter.
- (E) Click the information icon to display the publication description with details on content, coverage and update schedule.






## Browse Topics: Find and Search by Legal Topic

If you prefer to find a legal topic to begin your research, start in Browse Topics.

Browse A								>	×
Publications >	Accounting		*	Accounting standards		Actions for Accounting standards			Ī
Topics >	Banking and finance	>		Auditing	>	Get documents			
Find a topic Q	Civil procedure and administration of justice	>		Company accounts	>	$\boldsymbol{\gamma}$ Add topic as a search filter			
All Topics	Commercial and consumer	>		Company secretarial	>	🗘 Create a topic alert			
O Within Accounting	Constitutional	>		Financial and audit reports	)				
	Contracts	>		Governance	>				
	Corporate	>		International accounting standards	>				
	Criminal	>							
	Criminal Procedure	>							
	Employment and labour	>							
	Family	>							
	Information technology and telecommunications	>							
	Incurne		٧						

- (A) Search for specific topics or browse through the Lexis Advance legal topic hierarchy. Click Browse and then select Topics.
- (B) You can search for specific topics. Enter your search words and click Search
- (C) Browselevels of the legal topic hierarchy. Click a Topic link. Select a topic or use the arrows to open or close additional levels.
- (D) Use your topic in your research. Once you choose a topic, you can:
  - View Lexis Advance search results on this topic, such as relevant cases, legislation, commentary and journals.
  - Add it to a search (and add your own search terms).
  - Create an Alert on the topic. Your Topic Alert will be added to your landing page Alerts pod.
  - To make it a Favourite—and add it to your Favourites pod—click the Star icon next to the topic in the Recent and Favourites list.






## Search Results: Find Most Relevant Documents Fast

You have many options for refining and using your search results from this screen:

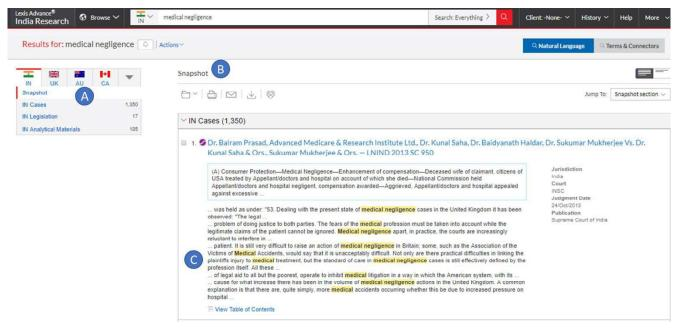
India Research S Browse 🗸 📅 🗸	insolvency	Search: Everything > Q. O	ient-None- Y History Y Help
Results for: insolvency			Q Natural Language
	IN Cases (7,345)		6
Snapshot K	insolvency		
IN Cases			Sort by: Rele
IN Legislation			Sort by: Rele
IN Analytical Materials SG	INSOLVENCY, IN THE MATTER OF A. NARAYAN NA	IRAN VERSUS KOCHAMMAA ANMAA AND O	HERS - I NIND 1980 MAD 148
Narrow By	I IN INSOLVENCE. IN THE MATTER OF A MARAIAN NA	INAN VERSOS ROCHAMINA AMINA AND O	
✓ Search Within Results	Presidency Towns Insolvency Act (III of 1909), sections 1and 55 — T adjudication — Application to avoid on ground of transfer being voida view to defeat and delay creditors — Jurisdiction of the Court to try th	ble because of inadequate consideration and with a	Jurisdiction Pondioherry, Tamil Nadu Court INMAD
Enter search terms Q			Judgment Date 28/Mar/1980
> Content Type	<ul> <li>Official Assignee, except in respect of assets realised in the cours date of the admission of the insolvency petition. Section 56 of the A</li> </ul>	ct has conferred upon the Court of insolvency the	Publication Madras High Court
> Jurisdiction	power in certain circumstances to displace transfers which have take insolvency. Section 57 gives protection to the transfers made by the		
> Court	adjudication, the transferee not having had notice View this passage in full document   View document	G	
> Timeline	The View Table of Contents		
> Publication	te view table or Contents		
> Legal Topics	2. IBRAHIM CHHITUBHAI VERSUS RECEIVER IN INSOLV	ENCY A G PANCHOLI - LNIND 1966 GUJ 6	
> Bench Strength			Jurisdiction Gujarat
	as the property of Bai Mumtaz Kupyarba the Official Deceiver in u		Court

- (A) Set up an Alert for your search across content types, if you choose. Click the alarm clock icon next to your search.
- (B) Select Actions to add a search to a folder or expand your search.
- (C) See the top three relevant results for each content category. Click Snapshot.
- (D) Save to a folder. Check the box next to the document title then click. Add to Folder. Select a Folder. When that document appears in future results, it displays the Saved to Folder icon. Click the icon for quick Folder access.
- (E) Print download or email without opening documents. Check the box next to the document titles you need and then click the appropriate icon. Also create a print-friendly page of your results.
- (F) Sort documents. Default is by relevance. Use this pull-down box to re-sort by date, court, jurisdiction, etc.
- (G) Determine relevance. See your search terms in context to help determine which documents are on point.
- (H) Return to prior research tasks. Click History and select a prior search or document.
- (I) Refine your search. For a smaller, more focused results set Filter by:
- (J) Content type, eg select from legislation, forms and precedents, and more.
- (K) Date by sliding the timeline or enter dates. (Not shown).
- (L) Adding more words to your search. Enter them in the Search Within Results box.
- (M) Content-specific options, such as refining cases by court. Each content type offers different filter options, so you can only filter one content type at a time






## Snapshot View: View the Most Relevant Results on One Screen



Save time by browsing the most relevant documents retrieved by your search—in one screen—with the Snapshot View. Save more time by using the Snapshot View to deliver multiple documents, eg, print or email to colleagues or save multiple documents to Folders.

- (A) Scroll and view the top three results by relevance. In the Snapshot View, the first four content types in your search are open to display automatically.
- (B) Deliver or save documents across content types. Browse and check the boxes of the document you want and click the print, email or download icons or the Folder icon.
- (C) Click a document link to open the full-text document.

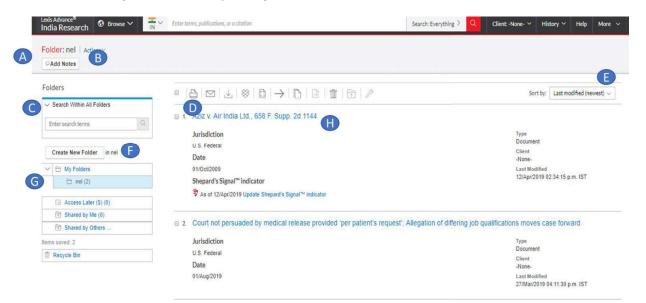




## Folders: Save Documents, Select Text, Searches, etc.


Gain access from the Folder pod on the landing page or click the More pull-down menu at the top of all Lexis Advance screens and choose folders.

Save more than full-text documents, Copy and save selected document text, search results list, effective searches and research maps from History, weblinks and PDFs, Subscription documents stay in folders until you remove them. If your organization has the folder sharing option, you can share folder items or entire folders and manage access within your organization.



- (A) Add folder notes. Click and add up to 4,000 characters.
- (B) Move, copy or delete folders. Click Actions. Also download the folder, rename it.
- (C) Find vital facts across all folders and notes. Just enter your search words
- (D) Usefolder listings/documents. Check the box(es)next to the listing(s)/document(s) or check the Select All Box to use all listings/documents. Then you can choose to deliver, remove or share or manage options (if part of your subscription).
- (E) Organize folder documents. Re-sort by date modified, newest documents, matter ID, relevance and more.
- (F) Create a new folder or subfolder within a folder. To create a new folder in My Folders, click My Folders then the Create Folderbutton.
- (G) Move among your folders. Just select a folder link. Click to open levels of subfolders. Each folder shows how many documents it contains. Also see how many documents you've shared or saved for later purchase.
- (H) Click a document listing link and view the search, filters and publications used to get the document. Retrieve the document or view the text selection. Add notes to the listing. Also View all notes for the folder.






## Cases: Get more than Full Text

Decement: I. C. GOLAKNATH & ORS. VS. STATE OF PUNJAB & ANRS. (With Connected Petitions) LNIND 1967 SC 49 Actions          Image: Distribution       Image: Distr	Lexis Advance® S Browse V property law	Search: Everything > Q	Client -None- Y History Y Help More Y
Conception           Conception <td>Document: I. C. GOLAKNATH &amp; ORS. Vs. STATE OF PUNJAB &amp; ANRS.(With Connected Petitions) LNIND 1967 St</td> <td>C 49 Actions~</td> <td></td>	Document: I. C. GOLAKNATH & ORS. Vs. STATE OF PUNJAB & ANRS.(With Connected Petitions) LNIND 1967 St	C 49 Actions~	
Image: BHARGAVA, VISHIBHTHA MITTER, GK, VALOVIALINGAM, CA, SKRL, S, M. BACHAWAT, R, S, RAMASWAMI, V, SHELAT, JA.         Madanates         Madanates         Madanates			
Conception   Conception Con			
	I. C. GOLAKNATH & ORS. VS. STATE OF PUNJAB & ANRS.(With Connected Petiting 1967 SC 49)      Opy Citation     Supreme Court of India     Equivalent : AIR 1967 SC 1643, [1967]      SUPREME COURT OF INDIA  Judges: BHARGAVA, VISHISHTHA MITTER, G.K. VALDYIALINGAM, C.A. SIKRI, S.M. BACHAWAT, R.S. RAMASWAMI, V. SHEL HIDAYATULLAH, M. SHAH, J.C. RAO, K. SUBBA (C2) WANCHOO, K.N.  27 February 1967	tions)	About This Document Publication Information Supreme Court of India Download Document Related Content
1-Entry 97-Validity of Punjab Security of Land Tenures Act, 1953 and Mysore Land Reforms Act 1965 was	Constitutional Law-Amendment- <u>Constitution of India</u> , 1950-Articles 13 (2), 368, 245, 248-Schee		

When you view a full-text case, you also have quick access to Case Citator.

- (A) Save the document to a folder, print, deliver or share. Also request a printer-friendly version.
- (B) Jump to specific document parts, eg, headnotes, holdings of court, judgments. Move among search terms or reporter pages.
- (C) Move among results documents. Click Next Document or Previous Document. Click Results List to move to your results set.
- (D) Copy the full-case citation for your work. Include parallel citations and a link to the full-text case.
- (E) Open the court-ready PDF and other available case documents.
- (F) Highlight—and use—vital text. When you highlight text, an options box displays. You can copy the text and paste it to your work, annotate and/or save the text to a folder, search with the selected text, or highlight important passages. Then save the marked-up document to a folder.





## Deliver: Print, Download and Email

Use the same, easy-to-remember delivery icons in the same screen locations across Lexis Advance. Look for these icons at the top of your results lists, TOC (Table of Contents) pages and full-text documents. (Actual configuration may vary slightly to fit the task. For example, full-text documents won't include the red number or Select All boxes.)

# Delivery is simple and flexible with Lexis Advance because you can deliver one or more documents at once.

To deliver: Select All

One document: As you view the full text, select a delivery icon. Choose delivery options. Multiple documents: Select the check box(es) next to the document(s) in a results list, even moving among content types. Select multiple documents from a TOC display.

The red box with the delivery icons keeps count for you. Then select a delivery icon and choose delivery options. No need to open documents to deliver.

Lengthy documents fast. Delivery icons "float" and stay on screen as you scroll lengthy, fulltext documents such as cases or legislations Deliver quickly, without scrolling back to the top of the screen.

pro	perty law
۵	5 SELECTED ~   🗁 ~   📇   😒
8	<ol> <li>APPELLANTS HIS HOLINESS KESAVANANDA BH ANOTHER, KESAVANANDA BHARATI SRIPADAC 154</li> </ol>
	Headnote: — Issues: — Whether the Fundamental Rights sel abridged by Amendment of the Constitution and whether the abrogate the Constitution and whether the Parliament has the

More than documents. Print your results list and lists of your Folder documents or Alertsearches. Even deliver your Research History Map. You can also use the Printer-Friendly View icon, shown above, and your own device print functions to print.

#### Plus choose from many delivery options from the drop-down menu-and save a step later.

After you select a delivery icon, you choose delivery options. Or save a step and by pass options by selecting your default options. If you select Choose Settings, an option menu displays offering basic, formatting and content- specific options:

### Print Options

Basic: Select a printer attached to your device. (Install the print/download utility software on initial selection.) You can also include your formatting choices on your cover page.

Formatting: Select fonts, search terms in bold, exclude cover page and other options. Even view highlights and annotations you add to the document.

Content-specific: For example, hide or include Case citator tables and signals.

#### Download Options

Basic:SendasPDF, Docx orWordPerfect®(.WP).Youcangroup and/orcompressfiles.Selectfilename and destination.

Formatting: Select fonts, search terms in bold, create a cover page and other options. Even include highlights and annotations you add to the document.

Content-specific: For example, hide or include Case Citator tables and signals.


#### Email Options

Basic: Send as PDF, Docx, or WP and/or compress files. Add recipient addresses, subject and message.

Formatting: Select fonts, search terms in bold, etc, plus cover page and other options. Even include highlights and annotations you add to the document.

Content-specific: For example, hide or include Case Citator tables and signals.





## Get Updates Automatically: Create an Alert



To set up an Alert, look for the Alert "alarm clock" icon. You'll find it at the top of most screens when you're conducting tasks that may require updates. For example, it's located conveniently at the top of your Search results screen.

#### Select the Alert icon and then choose your update options

Move through the options screens in seconds, selecting just what you need.

- (A) Overview options: Select an Alert title, review/edit search terms, add a description and select a client matter (optional).
- (B) Monitor options: Your options mirror your search, eg, if you searched case law, legislation and web content, you can include any or all that content in one alert update.
- (C) Deliver options: Select start and end dates, online or email/online delivery, etc. Plus select the update frequency. Choose the delivery day and time. Or select as updates are available to get alerts as they are released.

Overview     Monitor     Deliver     Share       Title     B     C     D       voluntary winding up     Description     1,000 characters remaining       Search terms     voluntary winding up       Search type     Search type	Search Alert	Help   X	
Itt       voluntary winding up         Description       1,000 characters remaining         Search terms       voluntary winding up	Overview Monitor Deliver	Share	
Description 1,000 characters remaining Search terms voluntary winding up	TIT B C	D	
Search terms voluntary winding up	voluntary winding up		
voluntary winding up	Description	1,000 characters remaining	
	Search terms		
Search type	voluntary winding up		
	Search type		
Natural Lanoname Distribution is subject to Terms & Conditions Create Alert Cancel			

(D) Share options: Add email addresses so colleagues also receive alert updates.

#### **View Alerts results**

Email updates come to your inbox. Viewsearch terms to determine relevance. Select documents, review and use internal document links to navigate to other relevant documents.

Plus, you can view all your Alerts and check for updates from the Lexis Advance home page. Check the Alerts pod. The blue dot notifies you that update results are available for that item. To view an alert, select its link from the Alerts pod. Or select View all alerts (or Alerts from the More pulldown menu) to move to your Alerts management screen.



Lexis Advance<sup>®</sup>




#### Manage Alerts: edit, delete, pause, etc.

On the Alerts management screen, you can:

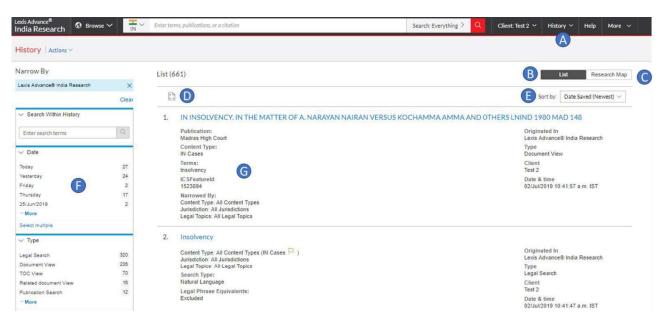
arrow By	B	
exis Advance® India Research 🛛 🗙 Clear		Sort by: Start date (newest) ~
<ul> <li>Search Within Alerts</li> </ul>	1. breach of contract     Description     No description     No description     Printer-triendly view	Originated In Lexis Advance® India Research
Enter search terms Q V Type Search A 2	Terms breach of contract Filters IN Cases; IN Legislation; IN Analytical Materials	Type Search Client Test 2
r Client	Period 02J4//219 - 02/Jul/2021 Note	Frequency As updates are available Delivery Type Online
<ul> <li>Delivery type:</li> <li>Online</li> <li>2</li> </ul>	No note available	
<ul> <li>Frequency</li> <li>As updates are available</li> <li>2</li> </ul>	<ul> <li>2. Companies act 2013</li> <li>Description</li> </ul>	Originated In

- (A) Filter Alerts, including by search term, type, matter, delivery type and / or frequency.
- (B) Use the icons to:
  - · Select multiple alerts for edits as you select, the red box counts for you
  - Start alert updates again after pausing
  - Pause the alert updates
  - Delete the alert updates
- (C) From the More drop-down option browse and delete all results quickly. Or keep the results and mark as read.
- (D) Editor add search terms, content or change delivery frequency (available when email option selected) and other options.
- (E) Move to your search results; select the alert title link.






## History: View Searches and much more in the List View



View search history for the past 90 days. View searches, documents retrieved, including Case citator signals, YoucanviewyoursearchhistoryinaListvieworasagraphicalresearchmap.Get interrupted during research? Pick up where you left off quickly by going to your history and go back to your Search History to save useful searches to your Folders.

- (A) Return to a search fast. Select from the five most recent searches or documents from the History pod on the landing page. Or click History in the black header. Link to your complete History list by selecting View all history.
- (B) The List view is the default view.
- (C) View your search history in a graphical map. Click Research Map.
- (D) Print your history. Get a printer-friendly list of searches. Then click the Print button.
- (E) Sort your history by date (oldest or newest first), matterID (highest or lowest first), search type or search title (alphabetical or reverse alpha order).
- (F) Filter history to display by date or date range, matter ID, eg, alerts created, email sent, web searches and legal searches. Only dates with research are included. Just click a date, type, etc, the filter displays in blue under Narrow By. Remove the filter; just click the X in the blue box.
- (G) Seesearchdetailsupfront. Eachlistingtells you content types, search type, eg, natural language, search terms, task type, and more.





## History: Use the Research Map to Expand your Research

story Actions~				
irrow By	Research Map View Tutorial   Help			List Research Ma
Search Within History				
Enter search terms			Compare Search Results	Find Similar Documents
eset map to default state	Insolvency 02 Jul, 2019 + 10:41:57 AM Client Test 2		E	Đ
hange order of trails	Insolvency IN Cases Content Type	×		
lient: All	IN Cases 7345 Results	*		
hange client	Narrow By: None			
ate 26 Jun, 2019 - 02 Jul, 2019 hange date range	7345 Actions Rerun search			
now Trails	Select search to compare search resu Search Alert - breach of contract Save search to folder	its		
All Trails	02 Jul, 2019 * 10:35:27 AM			
Insolvency	Client: -None- breach of contract			
Search Alert - breach of	Siteauri of contract			
breach of contract				
d breach of contract				
Search Alert - breach of				

- (A) Get a step-by-step graphical depiction of your prior research. Click Research Map to identify explored versus non- explored paths, possibly uncovering other relevant results.
- (B) Learn more about map icons and graphical trails.
- (C) Add your Research Map to one of your folders.
- (D) Share your Research Map via email or download. Request a print.
- (E) Compare two to three search results to find common documents and expand your research. Click a map search icon and select Search to compare results. Repeat. Then click Compare Search Results. Your results open in a new window.
- (F) Find similar relevant documents. Click a document icon in your map and select document to find similar results. Then click Find Similar Documents. This is a fast way to compare relevant documents to find more, including ones you may not have reviewed yet.
- (G) Filter your map. Filter by matter, date, etc. Search for words included in your map. You can also exclude specific searches, eg, trails, on your map or change the trail order. Click Reset Map to default state to clear filters.
- (H) Re-run or save your work. Click a map icon and choose to re-run your search, save a search to a folder or create an alert.



